# ENTREPRENEURSHIP DEVELOPMENT CENTRE GOVERNMENT COLLEGE OF ENGINEERING DHARMAPURI Action Taken Report 2022

## Mission & Objective:

To develop a startup ecosystem that would impart the necessary skill development for product conceptualization to prototype development using additive manufacturing process.

## **Academic Appointments:**

- Dr. Dinesh G. AP/ECE Coordinator
- Prof. P. Nirmal AP/CIVIL
- Dr. Velmurugan ASP/MECH
- Prof. S. Nirmal Kumar AP/EEE
- Prof. Prakash AP/CSE

### **Proposed Thrust Areas:**

Thrust areas proposed by respective department faculty in charge for EDC

o CIVIL: Development of drawing using AUTOCAD.

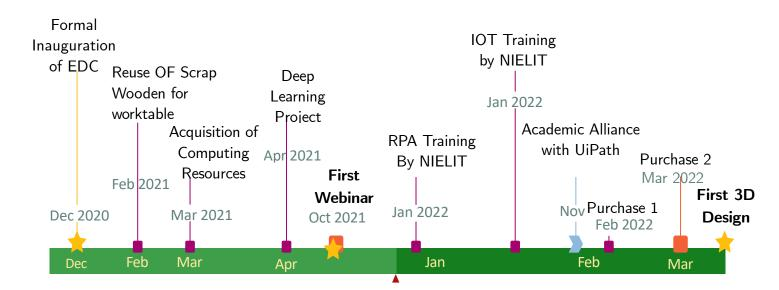
o MECH: Handling of CNC machines and Turning machines.

CSE : Web Development, App Development, handling Cloud Services.

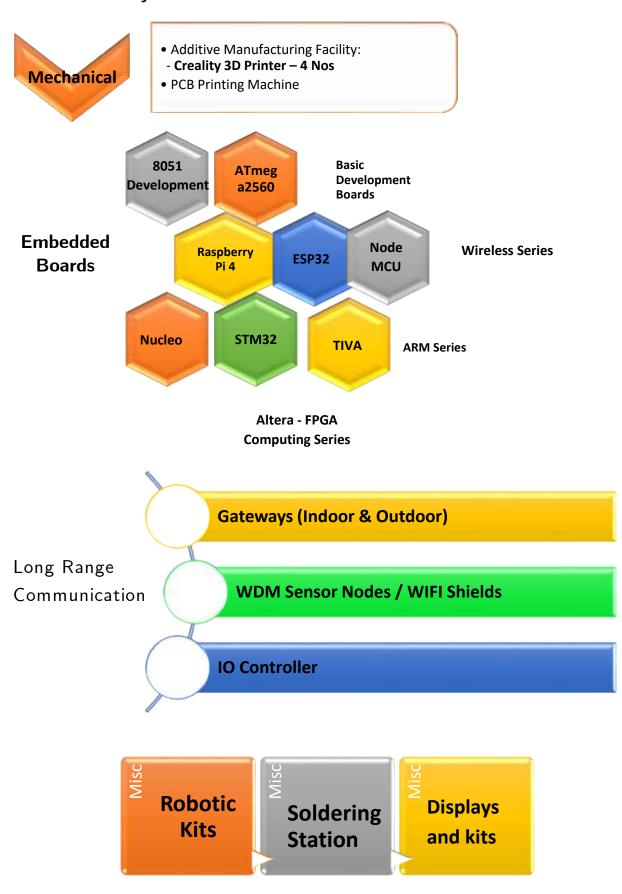
o EEE : Electrical Installation, basic repairing and inspection.

o ECE: PCB Layout Design, Development of DIY kit.

#### **EDC Timeline**



## **Resource Availability:**



## **FIRST WEBINAR:**

Title: "A GUIDE ON ENTREPRENEURSHIP"

Speaker: Mr. Arun Ganapathy, Director of 1-KNOT Pte Ltd. Singapore

Date: 21st October 2021 at 3.30 PM.

About Speaker:



- Over 23 years of experience in Engineering and Management.
- Director at 1-KNOT Pte Ltd, Singapore
- Strongly believe that Knowledge gained if unshared is vain
- An MBA graduate from University of Western Australia.
- Design expertise on systems engineering, instrument & controls solutions, flow measurement and desalination systems.
- Gained global perspective by working with MNC's like Emerson, Yokogawa, Foster
   Wheeler and Business Development perspective from SME's like PEI, Consen & ISEP.
- Certified Risk Management Professional.
- Positive & Professional approach and good communication ability

Number of Participants: 35 (Online Mode)

Snapshots:



#### TRAINING:

The following are the details on the training programme undergone by the faculties organized by National Institute of Electronics & Information Technology (NIELIT), MeitY, Chennai under Future Prime Skills Initiative of NASSCOMM

#### Robotic Process Automation:

Training Content: Introduction to RPA UiPath Studio Creating a basic process, Types of variables, Handling Data control and Workflows, Different Datatypes, Excel and Data Tables, PDF Automation, Email Automation, Recording and UI Interactions, Selectors, Exception Handling and Debugging.

Timeline: 03-Jan-2022 to 13-Jan-2022

Internet of Things (IOT):

Training Content: Introduction to IOT, Microprocessor and Microcontrollers, Sensors and Actuator for various IOT Applications, Wireless Technologies and Edge Computing.

Timeline: 17-Jan-2022 to 28-Jan-2022

#### Faculties Trained:

1. Dr. V. Sumathy, Principal

2. Dr. R. Thiyagarajan, ASP

3. Dr. M. Arivamudhan, ASP


4. Prof. T. Balamurugan, AP

5. Dr. Dinesh G. AP

#### Snapshots:



# **RAPID POTOTYPING LAB SET-UP:**



## **PROPOSED VERTICALS:**



## **EYANTRA, IIT BOMBAY:**

Embedded System and Robotics lab under e-Yantra Lab Setup Initiative (eLSI)

e-Yantra Lab Setup Initiative (eLSI) is a holistic approach to

- Impart theoretical and programming knowledge to teachers (and students)
- Provide hands-on experience to teachers through an online training program
- Help colleges set up their own Robotics labs

## Modus Operand:

- 1. eLSI enables colleges to teach Robotics and embedded systems in an effective manner by training a team of four (4) teachers and ten (10) students from colleges in basic embedded systems theory and microcontroller programming.
- Colleges express their intent to participate in eLSI by nominating 4 teachers and 30 students (out of which e-Yantra shortlists 10 students based on a selection test) to be trained and creating an infrastructure - a robotics lab in their college by committing space and funds.

## Stages of Approval:

1.	Proposal	for	establ	ishing	e-Y	antra	Lab	at	your	institut	e
----	----------	-----	--------	--------	-----	-------	-----	----	------	----------	---

- 2. Equipment List for Lab Setup
- 3. Letter of Intent (LoI) format

Completed	Pending
completed	